# **Portable Dehumidifiers**

Humidity is a key factor in your overall comfort. When the air is less humid, you feel more comfortable. And that comfort level occurs at a higher temperature, which means you can set your air conditioner thermostat higher and save on energy costs.

A dehumidifier also helps prevent damage to walls and foundations from excess moisture. Wood furniture, fabrics and carpets will last longer and smell better with proper humidity. Many electronic devices operate best in a controlled environment. And finally, maintaining proper humidity helps reduce allergens.

Comfort-Aire dehumidifiers are designed to efficiently and quietly remove moisture from the air—and to look good doing it! Compact, sleek cabinets are stone white in color and roll easily from room to room on durable casters.

Comfort-Aire dehumidifiers come in sizes to effectively handle a variety of conditions and a wide range of space requirements, including new units with built-in pumps for fastest direct drain removal of condensation.

# **FEATURES**

- *Automatic Water Level Shut-Off* When the drain bucket is full, the unit automatically shuts off, then displays a "Full" light
- **Drain Options** Condensed water can be collected in the removable bucket, or continously drained through the direct drain with included adapter kit. Units with built-in self-priming pumps can remove condensate through the pump drain with hose provided

Pump flow rate = 0.02-0.03Pump gpm lift-head = 16.4 ft. (5m) Pump drain hose = 16.4 ft. (5m)

- Easy to Use Controls All controls are located on the top of the unit; actual room humidity/relative humidity set point is displayed
- *Auto Restart* All models automatically resume operation after a power outage, ideal for second homes or offices, as well as primary residences
- *Slide-Out Filter* Filter is easily removed from unit so it can be cleaned and reused; check filter light is a reminder to clean the filter

Comfort-Cire



1 Year Unit Replacement Warranty\* \*For details, visit www.marsdelivers.com

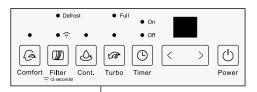
# **Portable Dehumidifiers**

22 Pint, 35 Pint, 50 Pint, and 60 Pint Capacities



#### **FEATURES**

- 115V
- 24 hour timer
- · Auto restart
- Electronic controls
- Low temperature operation
- Automatic Water Level Shut-Off
- Energy Star Certified



## BHD-22A

22 pints/day Bucket Capacity: 6.34 pints

#### **SPECIFICATIONS**

Capacity (pts per day)	22
Voltage	115
Energy Factor L/kWH	1.7
Energy Star <sup>®</sup>	Yes
Input Watts/Amps	250/2.2
24 Hour On/Off Timer	Yes
Electronic Controls	Yes
Fan Speeds	2
Sound Level (dBa) (Hi/Lo)	50/46.5
Low Temp Operation	41 F
Set/Room Humidity Display	Yes
Full Bucket/Auto Shut-Off	Yes
Auto Restart	Yes
Auto Defrost Control	Yes
Bucket Capacity	6.34 pints
Pump Lift	N/A
Dimension (inches) W x D x H	15.2/10.24/19.69
Net Weight (lbs.)	33.1
Ship Wt lbs.	35.5

## BHD-35A

**35 pints/day** *Bucket Capacity: 12.68 pints* 

#### **SPECIFICATIONS**

Capacity (pts per day)	35
Voltage	115
Energy Factor L/kWH	1.9
Energy Star®	Yes
Input Watts/Amps	360/3.25
24 Hour On/Off Timer	Yes
Electronic Controls	Yes
Fan Speeds	2
Sound Level (dBa) (Hi/Lo)	50/48
Low Temp Operation	41 F
Set/Room Humidity Display	Yes
Full Bucket/Auto Shut-Off	Yes
Auto Restart	Yes
Auto Defrost Control	Yes
Bucket Capacity	12.68 pints
Pump Lift	N/A
Dimension (inches) W x D x H	15.43/11.1/24.25
Net Weight (lbs.)	40.6
Ship Wt lbs.	41.6

## BHD-50A

**50 pints/day** *Bucket Capacity: 12.68 pints* 

#### **SPECIFICATIONS**

Capacity (pts per day)	50
Voltage	115
Energy Factor L/kWH	1.9
Energy Star <sup>®</sup>	Yes
Input Watts/Amps	515/4.8
24 Hour On/Off Timer	Yes
Electronic Controls	Yes
Fan Speeds	2
Sound Level (dBa) (Hi/Lo)	51/49
Low Temp Operation	41 F
Set/Room Humidity Display	Yes
Full Bucket/Auto Shut-Off	Yes
Auto Restart	Yes
Auto Defrost Control	Yes
Bucket Capacity	12.68 pints
Pump Lift	N/A
Dimension (inches) W x D x H	15.43/11.1/24.25
Net Weight (lbs.)	42.1
Ship Wt lbs.	45.2



BHDP-60A with Built-In Pump 60 pints/day Bucket Capacity: 21.13 pints

#### **FEATURES**

- 115V
- 24 hour timer
- Auto restart
- Electronic controls
- · Low temperature operation
- Automatic Water Level Shut-Off
- Pump Lift
- Energy Star Certified

#### **SPECIFICATIONS**

Capacity (pts per day)	60
Voltage	115
Energy Factor L/kWH	2.8
Energy Star <sup>®</sup>	Yes
Input Watts/Amps	420/4.1
24 Hour On/Off Timer	Yes
Electronic Controls	Yes
Fan Speeds	2
Sound Level (dBa) (Hi/Lo)	59/55
Low Temp Operation	41 F
Set/Room Humidity Display	Yes
Full Bucket/Auto Shut-Off	Yes
Auto Restart	Yes
Auto Defrost Control	Yes
Bucket Capacity	21.13 pints
Pump Lift	16.4
Dimension (inches) W x D x H	18.78/14.17/24.61
Net Weight (lbs.)	58.2
Ship Wt Ibs.	62.6



**Optional Direct Drain Connection** 



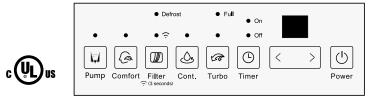
**Easy-View Sightglass** 





**Drain Bucket** 

Relative Humidity Range 35% to 85%

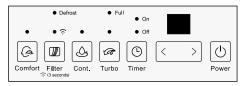






#### **FEATURES**

- 115V
- 24 hour timer
- Auto restart
- Electronic controls
- Low temperature operation
- Automatic Water Level Shut-Off
- Energy Star Certified



### BHD-22B

22 pints/day Bucket Capacity: 6.34 pints

#### **SPECIFICATIONS**

Capacity (pts per day)	22
Voltage	115V
Energy Factor L/kWH	1.7
Energy Star®	Yes
Input Watts/Amps	250/2.2
24 Hour On/Off Timer	Yes
Electronic Controls	Yes
Fan Speeds	2
Sound Level (dBa) (Hi/Lo)	56/51
Low Temp Operation	41 F
Set/Room Humidity Display	Yes
Full Bucket/Auto Shut-Off	Yes
Auto Restart	Yes
Auto Defrost Control	Yes
Bucket Capacity	6.34
Pump Lift	N/A
Dimension (inches) W x D x H	15.20 x 10.24 x 19.69
Net Weight (lbs.)	32.41
Ship Wt lbs.	34.39

# BHD-35B

**35 pints/day** *Bucket Capacity: 12.68 pints* 

#### **SPECIFICATIONS**

Capacity (pts per day)	35
Voltage	115V
Energy Factor L/kWH	1.9
Energy Star®	Yes
Input Watts/Amps	515/4.6
24 Hour On/Off Timer	Yes
Electronic Controls	Yes
Fan Speeds	2
Sound Level (dBa) (Hi/Lo)	54.5/49
Low Temp Operation	41
Set/Room Humidity Display	Yes
Full Bucket/Auto Shut-Off	Yes
Auto Restart	Yes
Auto Defrost Control	Yes
Bucket Capacity	12.68
Pump Lift	N/A
Dimension (inches) W x D x H	15.43 x 11.10 x 24.25
Net Weight (lbs.)	40.66
Ship Wt lbs.	43.65

# BHD-50B

**50 pints/day** *Bucket Capacity: 12.68 pints* 

#### **SPECIFICATIONS**

Capacity (pts per day)	50
Voltage	115V
Energy Factor L/kWH	1.9
Energy Star®	Yes
Input Watts/Amps	515/4.6
24 Hour On/Off Timer	Yes
Electronic Controls	Yes
Fan Speeds	2
Sound Level (dBa) (Hi/Lo)	54.5/49
Low Temp Operation	41
Set/Room Humidity Display	Yes
Full Bucket/Auto Shut-Off	Yes
Auto Restart	Yes
Auto Defrost Control	Yes
Bucket Capacity	12.68
Pump Lift	N/A
Dimension (inches) W x D x H	15.43 x 11.10 x 24.25
Net Weight (lbs.)	41.23
Ship Wt lbs.	44.31

Relative Humidity Range 35% to 85%



# **BHDP-50B** with Built-In Pump

50 pints/day Bucket Capacity: 12.68 pints

#### **FEATURES**

- 115V
- 24 hour timer
- Auto restart
- Electronic controls
- · Low temperature operation
- Automatic Water Level Shut-Off
- Pump Lift
- Energy Star Certified

#### **SPECIFICATIONS**

Capacity (pts per day)	50
Voltage	115V
Energy Factor L/kWH	1.9
Energy Star®	Yes
Input Watts/Amps	515/4.8
24 Hour On/Off Timer	Yes
Electronic Controls	Yes
Fan Speeds	2
Sound Level (dBa) (Hi/Lo)	54.5/45
Low Temp Operation	41 F
Set/Room Humidity Display	Yes
Full Bucket/Auto Shut-Off	Yes
Auto Restart	Yes
Auto Defrost Control	Yes
Bucket Capacity	12.68
Pump Lift	16.4
Dimension (inches) W x D x H	15.43 x 11.10 x 24.25
Net Weight (lbs.)	42.11
Ship Wt lbs.	45.19





# BHDP-60B with Built-In Pump

60 pints/day Bucket Capacity: 21.13 pints

### **FEATURES**

- 115V
- 24 hour timer
- · Auto restart
- · Electronic controls
- · Low temperature operation
- · Automatic Water Level Shut-Off
- Pump Lift
- Energy Star Certified

### **SPECIFICATIONS**

Capacity (pts per day)60Voltage115VEnergy Factor L/kWH2.8Energy Star®YesInput Watts/Amps420/4.124 Hour On/Off TimerYesElectronic ControlsYesFan Speeds2Sound Level (dBa) (Hi/LO)59/55Low Temp Operation41 FSet/Room Humidity DisplayYesAuto RestartYesBucket Capacity21.13Pump Lift16.4Dimension (inches) W x D x H58.2Ship Wt Ibs.62.6		
Energy Factor L/kWH2.8Energy Satr®YesInput Watts/Amps420/4.124 Hour On/Off TimerYesElectronic ControlsYesFan Speeds2Sound Level (dBa) (Hi/Lo)59/55Low Temp Operation41 FSet/Room Humidity DisplayYesFull Bucket/Auto Shut-OffYesAuto RestartYesAuto Defrost ControlYesBucket Capacity21.13Pump Lift16.4Dimension (inches) W x D x H18.78 x 14.17 x 24.61Net Weight (lbs.)58.2	Capacity (pts per day)	60
Energy Star®YesInput Watts/Amps420/4.124 Hour On/Off TimerYesElectronic ControlsYesFan Speeds2Sound Level (dBa) (Hi/Lo)59/55Low Temp Operation41 FSet/Room Humidity DisplayYesFull Bucket/Auto Shut-OffYesAuto RestartYesAuto Defrost ControlYesBucket Capacity21.13Pump Lift16.4Dimension (inches) W x D x H58.2	Voltage	115V
Input Watts/Amps420/4.124 Hour On/Off TimerYesElectronic ControlsYesFan Speeds2Sound Level (dBa) (Hi/Lo)59/55Low Temp Operation41 FSet/Room Humidity DisplayYesFull Bucket/Auto Shut-OffYesAuto RestartYesAuto Defrost ControlYesBucket Capacity21.13Pump Lift16.4Dimension (inches) W x D x H18.78 x 14.17 x 24.61Net Weight (lbs.)58.2	Energy Factor L/kWH	2.8
24 Hour On/Off TimerYesElectronic ControlsYesFan Speeds2Sound Level (dBa) (Hi/Lo)59/55Low Temp Operation41 FSet/Room Humidity DisplayYesFull Bucket/Auto Shut-OffYesAuto RestartYesAuto Defrost ControlYesBucket Capacity21.13Pump Lift16.4Dimension (inches) W x D x H18.78 x 14.17 x 24.61Net Weight (lbs.)58.2	Energy Star®	Yes
Electronic ControlsYesFan Speeds2Sound Level (dBa) (Hi/Lo)59/55Low Temp Operation41 FSet/Room Humidity DisplayYesFull Bucket/Auto Shut-OffYesAuto RestartYesAuto Defrost ControlYesBucket Capacity21.13Pump Lift16.4Dimension (inches) W x D x H18.78 x 14.17 x 24.61Net Weight (lbs.)58.2	Input Watts/Amps	420/4.1
Fan Speeds2Sound Level (dBa) (Hi/Lo)59/55Low Temp Operation41 FSet/Room Humidity DisplayYesFull Bucket/Auto Shut-OffYesAuto RestartYesAuto Defrost ControlYesBucket Capacity21.13Pump Lift16.4Dimension (inches) W x D x H18.78 x 14.17 x 24.61Net Weight (lbs.)58.2	24 Hour On/Off Timer	Yes
Sound Level (dBa) (Hi/Lo)59/55Low Temp Operation41 FSet/Room Humidity DisplayYesFull Bucket/Auto Shut-OffYesAuto RestartYesAuto Defrost ControlYesBucket Capacity21.13Pump Lift16.4Dimension (inches) W x D x H18.78 x 14.17 x 24.61Net Weight (lbs.)58.2	Electronic Controls	Yes
Low Temp Operation41 FSet/Room Humidity DisplayYesFull Bucket/Auto Shut-OffYesAuto RestartYesAuto Defrost ControlYesBucket Capacity21.13Pump Lift16.4Dimension (inches) W x D x H18.78 x 14.17 x 24.61Net Weight (lbs.)58.2	Fan Speeds	2
Set/Room Humidity DisplayYesFull Bucket/Auto Shut-OffYesAuto RestartYesAuto Defrost ControlYesBucket Capacity21.13Pump Lift16.4Dimension (inches) W x D x H18.78 x 14.17 x 24.61Net Weight (lbs.)58.2	Sound Level (dBa) (Hi/Lo)	59/55
Full Bucket/Auto Shut-OffYesAuto RestartYesAuto Defrost ControlYesBucket Capacity21.13Pump Lift16.4Dimension (inches) W x D x H18.78 x 14.17 x 24.61Net Weight (lbs.)58.2	Low Temp Operation	41 F
Auto RestartYesAuto Defrost ControlYesBucket Capacity21.13Pump Lift16.4Dimension (inches) W x D x H18.78 x 14.17 x 24.61Net Weight (lbs.)58.2	Set/Room Humidity Display	Yes
Auto Defrost ControlYesBucket Capacity21.13Pump Lift16.4Dimension (inches) W x D x H18.78 x 14.17 x 24.61Net Weight (lbs.)58.2	Full Bucket/Auto Shut-Off	Yes
Bucket Capacity 21.13   Pump Lift 16.4   Dimension (inches) W x D x H 18.78 x 14.17 x 24.61   Net Weight (lbs.) 58.2	Auto Restart	Yes
Pump Lift 16.4   Dimension (inches) W x D x H 18.78 x 14.17 x 24.61   Net Weight (lbs.) 58.2	Auto Defrost Control	Yes
Dimension (inches) W x D x H 18.78 x 14.17 x 24.61   Net Weight (lbs.) 58.2	Bucket Capacity	21.13
Net Weight (lbs.) 58.2	Pump Lift	16.4
<b>U</b>	Dimension (inches) W x D x H	18.78 x 14.17 x 24.61
Ship Wt lbs. 62.6	Net Weight (lbs.)	58.2
	Ship Wt lbs.	62.6



Relative Humidity Range 35% to 85%



**Easy-View Sightglass** 



**Optional Direct** Drain Connection



Convenient **Drain Bucket** 





# **Portable Dehumidifiers**




Dehumidifier capacity is rated in pints per day (24 hour period). The table below is a guideline for the capacity necessary to dehumidify areas of various sizes and conditions.

Many variables can affect the amount of dehumidification required, including:

- · Climate hot, sticky conditions require extra capacity
- · Number of people living in the space the more people, the more capacity you'll need
- · Number of doors and windows lots of openings let in more moisture
- Operation of laundry equipment washers and dryers add moisture to the air, and the more loads done each day, the greater the amount of moisture in the air

To use the table, decide which condition best describes the home or space, then find the size of the area to be dehumidified.

If there's any question about size, always choose the larger model. Remember - a unit can only remove moisture to its rated level. For dehumidification, oversizing is better than undersizing.



Capacity needed is shown in pints per day, these are guidelines only.

> "This product complies with all California product labeling laws including, but not limited to, the Safe Drinking Water and Toxic Enforcement Act of 1986, more commonly known as Proposition 65."

Due to ongoing product improvements, specifications and dimensions are subject to change and correction without notice or incurring obligations. Determining the application and suitability for use of any product is the responsibility of the installer. Additionally, the installer is responsible for verifying dimensional data on the actual product prior to beginning any installation preparations. Third party incentive and rebate programs have precise requirements as to product performance and certification. All products meet applicable regulations in effect on date of manufacture; however, certifications are not necessarily granted for the life of a product. Therefore, it is the responsibility of the applicant to determine whether a specific model qualifies for these incentive/rebate programs.

<sup>9</sup>2023 MOTORS & ARMATURES, Inc. MARS is a registered trademark of Motors & Armatures, Inc. Comfort-Aire is a registered trademark of Motors & Armatures, Inc.





1900 Wellworth Ave., Jackson MI 49203 • 517.787.2100 • www.comfort-aire.com